

Welcome to our Reading Workshop for Reception Parents



Prior Knowledge Table

What do you already know about reading at our school?

Questions Table

What questions do you have about reading at our school?







What we will cover today

- Why reading is important
- How we teach reading in our school
- How you can support reading at home





The importance of reading

- Reading is our second priority as a school, after keeping our children safe, secure and happy.
- Reading contributes also to meeting that first priority, supporting children's personal development.
- Reading is a gateway to wider learning opportunities and enjoyment across the curriculum.
- We are about "creating readers, not just pupils who read".
 (Reading Framework 2023).





What do we teach?

- Decoding (word reading phonics)
- Comprehension (understanding the words)
- Fluency (reading accurately, quickly, with expression)
- Reading for Pleasure

These run **alongside** each other from the beginning. They are underpinned by **talk**.





A language-rich environment

- Interactions with highly trained staff
- Back-and-forth talk
- Daily Storytime and Rhymes
- Carefully selected, high quality books (non-fiction & storybooks)
- Inviting classroom book corners
- Play experiences that encourage children to revisit ideas and vocabulary from books
- Lots of opportunities to read and write and to act out familiar stories in their chosen play





Reading at Home















Reading at Home

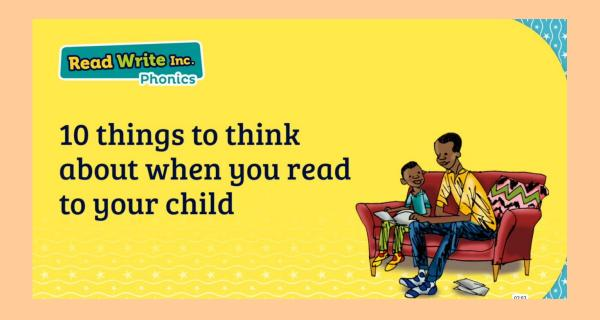


- Keep reading TO your child throughout their school life
- Use real books (and don't underestimate the power of picture books)
- Enjoy it!
- Build 'core memories' of reading
- Mix it up re-read old favourites and allow 'easy' reads
- Be 'in the moment' with your child as a reader
- You are your child's best reading resource (you don't have to be the most confident reader!)





Reading at Home



https://schools.ruthmiskin.com/training/view/YTYq7W3T/hAEcGpsE







Learning the relationship between letters and the spoken sounds they represent. e.g. mat has 3 sounds: m-a-t, sheep also has 3 sounds: sh-ee-p English is one of the most complex alphabetic codes in the world: 26 letters, 44 speech sounds, over 150 different ways of writing those 44 sounds!

Children learn how to read and write each sound.









Learning the skills of segmenting and blending.

- **Segmenting:** breaking a word down into individual sounds. In Read Write Inc Phonics, this is called **'Fred Talk'**.
- **Blending:** merging sounds together to read the whole word.









Phonetically regular words are known in Read Write Inc as 'green words'. In their Read Write Inc lessons, children learn:

- 'New' green words: unfamiliar words, which they 'Fred talk' (segment) and blend.
- 'Review' green words: familiar words, which they practise reading speedily 'at a glance'. This builds their fluency.

at	mad
sad	dad
sat	mat

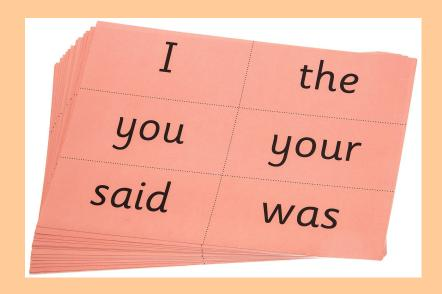






We also teach children to recognise **phonetically irregular** words. In Read Write Inc these are 'red words'.


of	we	to	was
she	some	the	he
want	what	no	said
call	qo	all	be



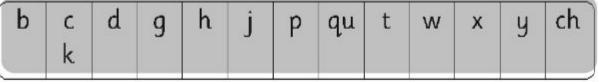


Reception children focus on Set 1 sounds (highlighted in grey). They typically begin learning Set 2 sounds in the Summer term.

Speed Sounds Set 1 and Set 2



Consonant sounds bouncy




Vowel sounds - bouncy

Vowel sounds – stretchy



Vowel sounds - stretchy









How to say the sounds





https://schools.ruthmiskin.com/training/view/g00wy6RP/GrlQfHPk



Demonstration lesson: Introducing a new letter sound







Demonstration lesson: Fred Talk Games







Demonstration lesson:Word Time



Learning to Blend

- Fred talk and oral blending with Fred Frog
- Segmenting and blending using letter cards and magnetic boards





Blending Independently

- Segmenting and blending using green word cards:
 'Fred talk, read the word'
- 'Fred in your head'
- Speedy reading

at	mad
sad	dad
sat	mat









Set 1special friends: sh, th, ch, qu, ng, nk



Typical path through Read Write Inc Phonics in Reception















Learning single letter sounds and oral blending.

Knows single letter sounds AND can orally blend (if adult says m-a-t, they say mat).

Ditty sheets: Can read short words (e.g. red, in). Learning Set 1 special friends (sh, th, ch, qu, ng, nk).

Red Ditty Books: can read all Set 1 sounds and words with those sounds (e.g. ship, chat). By end of Reception: Green or Purple Storybooks. Now learning Set 2 sounds. Reading longer words (4 or 5 sounds e.g. jump, stomp). Reading some short words 'at a glance' (e.g. can, got).

Your child will always bring home a school library book to share with you.



Read Write Inc Phonics Lessons

(Red Ditty books onwards)



Speed Sound Session (developing their phonic knowledge)

- Learn to read new sounds
- Learn to read new words and to read familiar words 'at a glance'
- Practice spelling and (when ready) writing a short dictated sentence

Storybook session (applying their phonic knowledge, developing comprehension and fluency)

- Practise reading the green and red words in the storybook before they begin the book
- Partner Practice (take turns to be the 'teacher')
- First read, second read, third read (over three days)
- Answer questions about the book (developing comprehension understanding the text)
- Finding their 'storyteller voice' (reading with expression)







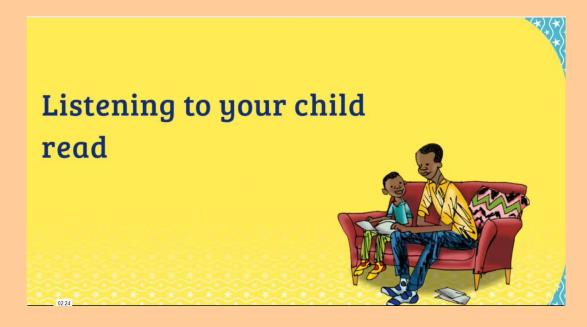












https://schools.ruthmiskin.com/training/view/hBk8kOkO/e7tisQFO



And finally.....



Each child is on their own reading journey!

Try not to compare with friends or siblings.

We will give targeted support in school if their progress is not at the level typical for their age or if their progress has stalled.



Over to You



Have we answered all your questions?

Any more questions?